Riverside

info@riverside-furniture.com

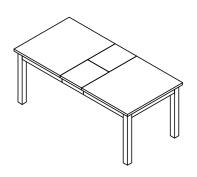
## Cora Dining Room Assembly Instructions

## Made in Viet Nam

### Warning:

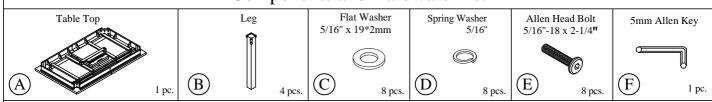
- Be sure to check all packing material carefully for small parts, which may have come loose inside the carton during shipment.
- To prevent possible scratches and damage, this furniture **MUST BE ASSEMBLED BY TWO PEOPLE** on a soft surface such as a blanket or carpet.

**Important Use Information:** We recommend using coasters, placemats and trivets when placing hot or cold containers on this item. It is also recommended to quickly cleanup any spills to minimize exposure to moisture. Doing so will prolong the life and look of the item for many years.

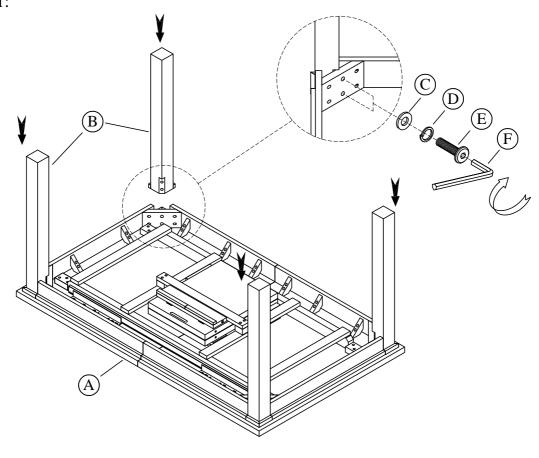


37250 Rectangle Leg Dining Table

## Components and Hardware List



#### STEP 1:

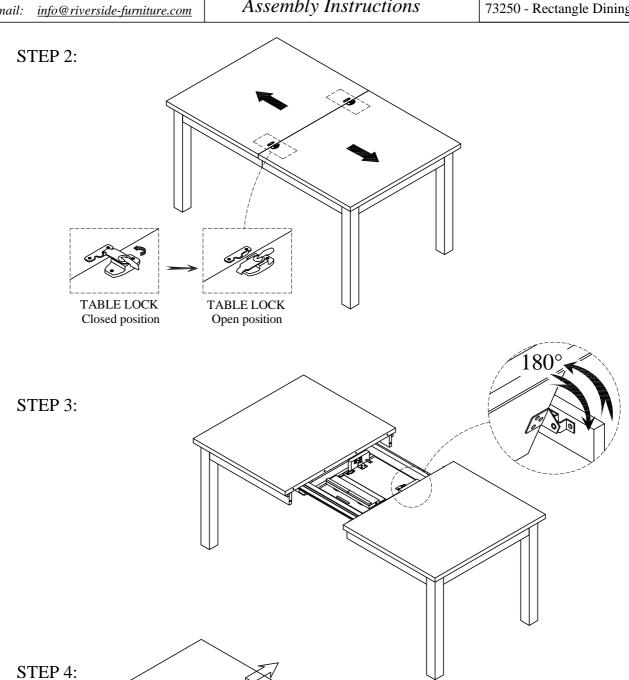


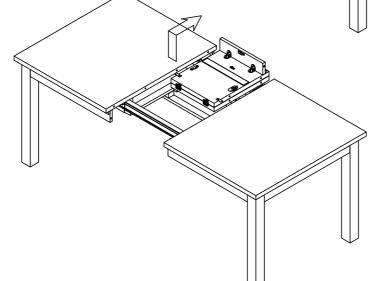
## Cora Dining Room Assembly Instructions

Page 2 of 3

## Made in Viet Nam

73250 - Rectangle Dining Table







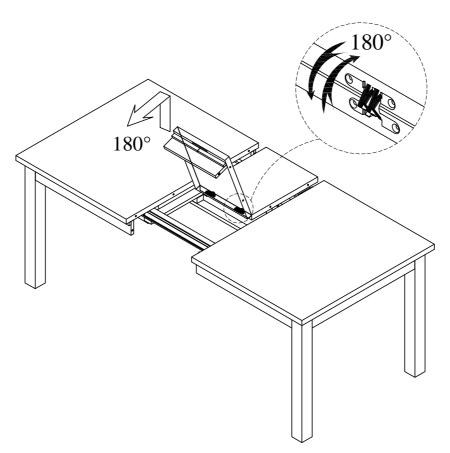
: info@riverside-furniture.com

# Cora Dining Room Assembly Instructions

Made in Viet Nam

73250 - Rectangle Dining Table

## STEP 5:



## STEP 6:

